UNITED STATES SECURITIES AND EXCHANGE COMMISSION

Washington, D.C. 20549

FORM 8-K

CURRENT REPORT Pursuant to Section 13 or 15(d) of the Securities Exchange Act of 1934

Date of Report (Date of earliest event reported): July 23, 2020

Safehold Inc.

(Exact name of registrant as specified in its charter)

Maryland 001-38122 30-0971238 (IRS Employer (State or other jurisdiction of (Commission File incorporation) Number) Identification Number) 1114 Avenue of the Americas 39th Floor New York , NY 10036 (Address of principal executive offices) (Zip Code) Registrant's telephone number, including area code: (212) 930-9400 N/A (Former name or former address, if changed since last report.) Check the appropriate box below if the Form 8-K filing is intended to simultaneously satisfy the filing obligation of the registrant under any of the following provisions (see General Instruction A.2. below): $\hfill\square$ Written communications pursuant to Rule 425 under the Securities Act (17 CFR 230.425) \square Soliciting material pursuant to Rule 14a-12 under the Exchange Act (17 CFR 240.14a-12) ☐ Pre-commencement communications pursuant to Rule 14d-2(b) under the Exchange Act (17 CFR 240.14d-2(b)) \square Pre-commencement communications pursuant to Rule 13e-4(c) under the Exchange Act (17 CFR 240.13e-4(c)) Indicate by check mark whether the registrant is an emerging growth company as defined in Rule 405 of the Securities Act of 1933 (§230.405 of this chapter) or Rule 12b-2 of the Securities Exchange Act of 1934 (§240.12b-2 of this Emerging growth company ⊠ If an emerging growth company, indicate by check mark if the registrant has elected not to use the extended transition period for complying with any new or revised financial accounting standards provided pursuant to Section 13(a) of the Exchange Act. \boxtimes Securities registered pursuant to Section 12(b) of the Act: Title of each class Trading Symbol(s) Name of each exchange on which registered

NYSE

SAFE

Common Stock

Item 2.02 Results of Operations and Financial Condition.

On July 23, 2020, Safehold Inc. issued an earnings release and made available on its website an earnings presentation for the quarter ended June 30, 2020. A copy of the earnings release and earnings presentation are attached as Exhibit 99.1 and Exhibit 99.2, respectively, hereto and incorporated herein by reference.

The information in this Current Report, including the exhibits hereto, is being furnished and shall not be deemed "filed" for purposes of Section 18 of the Securities Exchange Act of 1934, as amended, or otherwise subject to the liabilities of that Section. The information in this Current Report shall not be incorporated by reference into any registration statement or other document pursuant to the Securities Act of 1933, as amended, unless it is specifically incorporated by reference therein.

Item 7.01 Regulation FD Disclosure.

On July 23, 2020, Safehold Inc. made available on its website an earnings presentation for the quarter ended June 30, 2020. A copy of the earnings presentation is attached as Exhibit 99.2 hereto and incorporated by reference.

The earnings presentation, including Exhibit 99.2 hereto, is being furnished and shall not be deemed "filed" for purposes of Section 18 of the Securities Exchange Act of 1934, as amended, or otherwise subject to the liabilities of that Section. The information in this Current Report shall not be incorporated by reference into any registration statement or other document pursuant to the Securities Act of 1933, as amended, unless it is specifically incorporated by reference therein.

Item 9.01 Financial Statements and Exhibits.

Exhibit 99.1 Earnings Release.

Exhibit 99.2 Earnings Presentation.

SIGNATURE

By:

Pursuant to the requirements of the Securities Exchange Act of 1934, the registrant has duly caused this report to be signed on its behalf by the undersigned, thereunto duly authorized.

Safehold Inc.

/s/ JEREMY FOX-GEEN

Legenty Fox-Geen

Date: July 23, 2020

Jeremy Fox-Geen Chief Financial Officer (principal financial officer)

EXHIBIT INDEX

Exhibit Number Description

99.1 <u>Earnings Release</u> 99.2 <u>Earnings Presentation</u>



Press Release

Safehold Reports Second Quarter 2020 Results

NEW YORK, July 23, 2020

Safehold Inc. (NYSE: SAFE) reported results for the second quarter 2020.

Highlights from the second quarter earnings announcement include:

- Revenue of \$37.4 million, a 90% increase year-over-year
- Net income of \$12.6 million, a 111% increase year-over-year
- Earnings per share of \$0.24, a 39% increase year-over-year
- 100% ground rent received
- \$61 million of new investments with ~\$900m of remaining purchasing power
- Dividend increased 4%, consistent with the current policy to grow the dividend at twice the rate of inflation
- #1 total shareholder returns across all REITs year-to-date

"Safehold's solid and consistent results during these difficult times highlights the value of our ground lease strategy for investors," said Jay Sugarman, Chairman and Chief Executive Officer. "With significant dry powder, we are also actively working to provide our customers with long-term, cost-efficient capital tailored to meet their needs in today's market."

SAFE published a presentation detailing these results which can be found on its website, www.safeholdinc.com in the "Investor Relations" section.

The Company will host an earnings conference call reviewing these results and its operations beginning at 10:00 a.m. ET. This conference call can be accessed by all interested parties through the website (listen only) or by dialing toll-free 877.226.8216 (U.S. domestic) or 409.207.6983 (international) using the conference ID: 3105625.

1114 Avenue of the Americas New York, NY 10036 T 212.930.9400 investors@safeholdinc.com



For those who are not able to listen to the live broadcast, a replay will be available shortly after the call on the website or by dialing 866.207.1041 (U.S. domestic) or 402.970.0847 (international) using the conference ID: 7079588.

About Safehold:

Safehold Inc. (NYSE: SAFE) is revolutionizing real estate ownership by providing a new and better way for owners to unlock the value of the land beneath their buildings. Through its modern ground lease capital solution, Safehold helps owners of high quality multifamily, office, industrial, hospitality and mixed-use properties in major markets throughout the United States generate higher returns with less risk. The Company, which is taxed as a real estate investment trust (REIT) and is managed by its largest shareholder, iStar Inc., seeks to deliver safe, growing income and long-term capital appreciation to its shareholders. Additional information on Safehold is available on its website at www.safeholdinc.com.

Company Contact:

Jason Fooks, Senior Vice President of Investor Relations & Marketing

1114 Avenue of the Americas New York, NY 10036 T 212.930.9400 investors@safeholdinc.com



Forward-Looking Statements and Other Matters

This release may contain forward-looking statements. All statements other than statements of historical fact are forward-looking statements. These forward-looking statements can be identified by the use of words such as "illustrative", "representative", "expect", "plan", "will", "estimate", "project", "intend", "believe", and other similar expressions that do not relate to historical matters. These forward-looking statements reflect the Company's current views about future events, and are subject to numerous known and unknown risks, uncertainties, assumptions and changes in circumstances that may cause Company's actual results to differ significantly from thos expressed in any forward-looking statement. The Company does not guarantee that the transactions and events described will happen as described (or that they will happen at all).

The following factors, among others, could cause actual results and future events to differ materially from those set forth or contemplate in the forward-looking statements: the effect of the COVID-19 pandemic on our business and growth prospects; market demand for groun lease capital; the Company's ability to source new ground lease investments; the availability of funds to complete new ground lease investments; risks that the rent adjustment clauses in the Company's leases will not adequately keep up with changes in market value an inflation; risks associated with certain tenant and industry concentrations in our portfolio; conflicts of interest and other risks associated with the Company's external management structure and its relationships with iStar and other significant investors; risks associated with using debt to fund the Company's business activities (including changes in interest rates and/or credit spreads, the ability to source financing at rates below the capitalization rates of our assets, and refinancing and interest rate risks); risks that tenant rights in certain of our ground leases will limit or eliminate the Owned Residual realizations from such properties; general risks affecting the real estate industry and local real estate markets (including, without limitation, the potential inability to enter into or renew ground leases at favorable rates, including with respect to contractual rate increases or participating rent); dependence on the creditworthiness of our tenants and their financial condition and operating performance; competition from other ground lease investors and risks associated with our failure t qualify for taxation as a REIT under the Internal Revenue Code of 1986, as amended. Please refer to the section entitled "Risk Factors" in our Annual Report on Form 10-K for the year ended December 31, 2019, our Quarterly Report on Form 10-Q for the quarter ended June 3(2020, and any subsequent reports filed with the Securities and Exchange Commission (SEC) for further discussion of these and other investment considerations. The Company expressly disclaims any responsibility to update or revise forward-looking statements, whether a result of new information, future events or otherwise, except as required by law.

Important Note re COVID-19: Readers of this presentation are cautioned that, due to the uncertainty created by the COVID-19 pandemic our results for the second quarter may not be indicative of our results for the remainder of 2020. Similarly, our Ground Rent Coverage and UCA as of June 30, 2020 are likely to decline with respect to certain properties in future periods due to the impact of the pandemic, and an such decline may be material. Readers are urged to read our Quarterly Report on Form 10-Q for the quarter ended June 30, 2020 when it filed with the SEC for a more fulsome discussion of our quarterly results, including the "Management's Discussion and Analysis of Financ Condition and Results of Operations" and "Risk Factors" sections included therein.

Note: Please refer to the Glossary at the end of this presentation for a list of defined terms and metrics.

Investor Relations

Jasc 212.

investors@safehold

Q2 '20 Highlights

Strong Results

39%

EPS Growth (Year-over-Year)

#1
Returns Across
All REITs YTD

Safety During Turbulent Times

100%

Ground Rent Received

4%

Dividend Increase

Well Positioned for Growth

\$61m

New Investments

~\$900m
Purchasing Power^[2]

[1] Based on SAFE's year-to-date total shareholder return of 35% as of July 22, 2020. [2] Assumes our target leverage of 2x debt-to-equity.

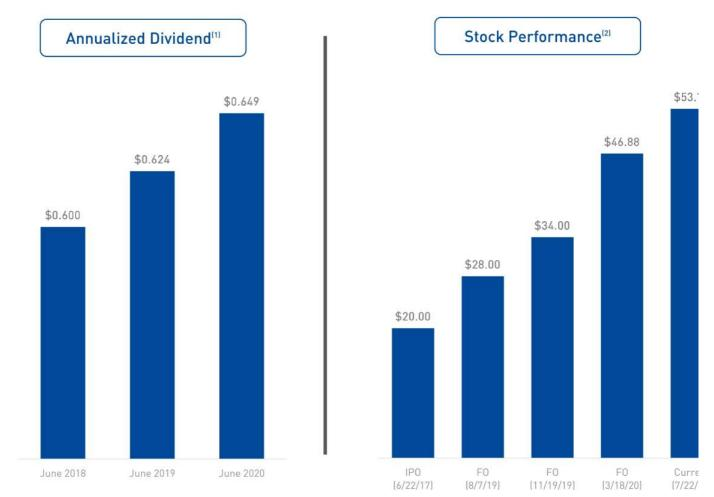
Earnings Results

Quarterly Results YTD Results

	Q2 '20	Q2 '19	Y/Y Growth
Revenue	\$37.4m	\$19.7m	+90%
Net Income (Gross of NCI)	\$12.6m	\$5.9m	+111%
EPS (Diluted)	\$0.24	\$0.18	+39%

YTD '20	YTD '19	Y/Y Grow
\$77.5m	\$41.5m	+87
\$30.0m	\$17.1m	+75
\$0.60	\$0.51	+19

Dividend & Stock Performance



[1] All dividends are subject to declaration by the Board of Directors at their discretion and there can be no assurance that future dividends will be paid in amounts, or at increasing rates, consistent whistorical dividends.

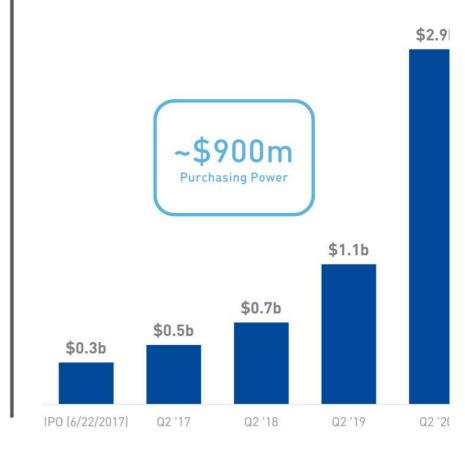
historical dividends. [2] \$20.00, \$28.00, \$34.00 and \$46.88 represent prior public offering prices

Portfolio Growth

(Aggregate Gross Book Value)



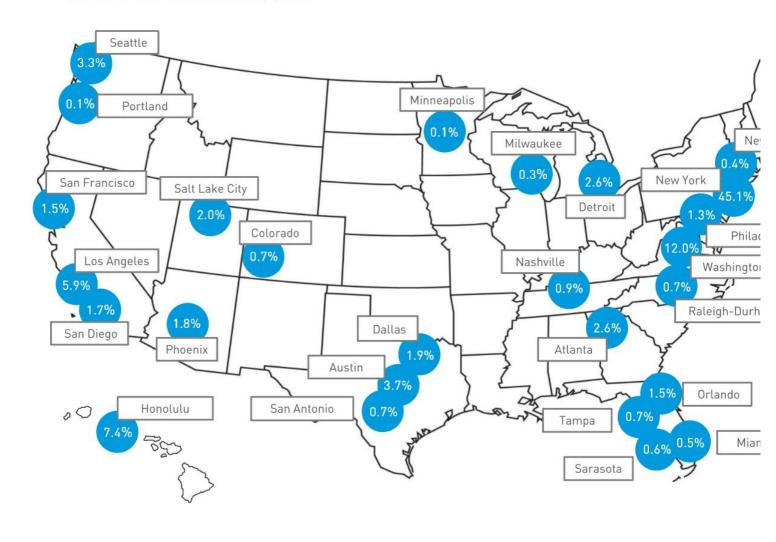
- ☐ 5.2% w.a. Underwritten Effective Yield^[1]
- ☐ 4.8% w.a. Effective Yield
- ☐ 33% w.a. GLTV



Note: Please see the "Important Note re COVID-19" in the front of this presentation for a statement about metrics this quarter. Refer to Appendix for Portfolio Reconciliation.

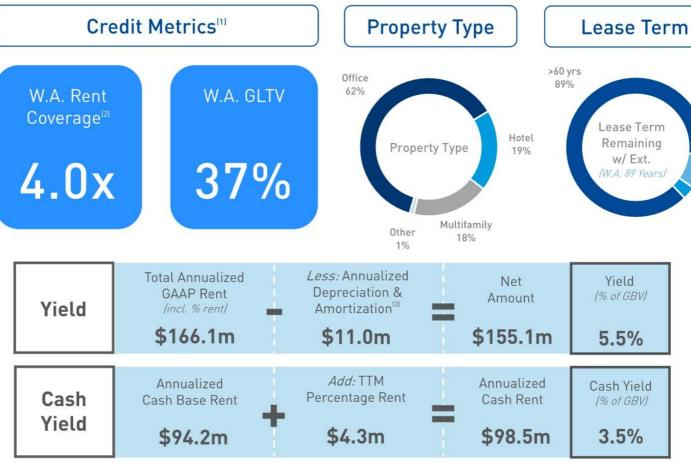
[1] Investments this quarter include one or more existing ground leases that contain rent escalators based on [i] a percentage of revenues the building generates, [ii) changes in CPI and/or [iii] periodic far market valuations of the land. For purposes of calculating the Underwritten Effective Yield of such ground leases over their lease term, our underwriting makes assumptions that building revenues, CPI land values grow by no more than 2% annually.

Geographic Breakdown [Current Portfolio Gross Book Value: \$2,798m]



Portfolio Metrics

(Current Portfolio Gross Book Value: \$2,798m)

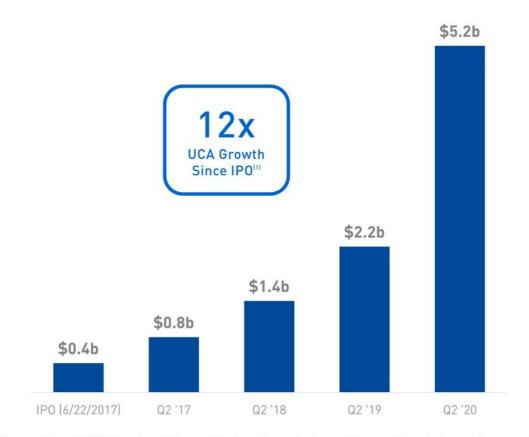


[1] Please see the "Important Note re COVID-19" in the front of this presentation for a statement about metrics this quarter.
[2] The Company uses estimates of the stabilized Property NOI if it does not receive current tenant information or if the properties are under construction/in transition. These estimates are based on leasing act

(3) Includes \$1.4m of annualized amortization of right of use asset recorded as real estate expense. Includes our proportionate share of amortization from our equity method investment

tal the property, third party appraisals and available market information, such as leasing activity at comparable properties in the relevant market. Please refer to the Glossary in the Appendix for more informatic these calculations.

Unrealized Capital Appreciation



Note: Please see the "Important Note re COVID-19" in the front of this presentation for a statement about metrics this quarter. Refer to the Glossary in the Appendix for a definition of Owned

Note: Please see the Important Note re COVID-19 in the Front of this presentation for a statement about metrics this quarter. Note to the observant in Experience of the Supervision of Superv Company's 2019 proxy statement for additional information on the long-term incentive plan.

Capital Structure

Market Cap

Book Equity

- \$296m cash and revolver availability (as of July 22, 2020)
- ~\$900m purchasing power (assuming 2x leverage)
- 0.6x debt / equity market cap(1)
- ☐ 1.4x debt / book equity

- □ ~150 bps accretive spread
 - 5.5% w.a. yield of portfolio
 - 4.0% w.a. Effective Interest Rate
- ☐ 3.1% w.a. Cash Interest Rate
- ☐ 31 years w.a. maturity

^[1] Market cap calculated as of 7/22/20 with a share price of \$53.78.
[2] Includes \$0.2b of debt, which represents Safehold's pro-rata share of debt associated with non-consolidated joint ventures (equity method investments).

APPENDIX

Safehold

Income Statements

	For the three months	For the three months ended June 30,		ended June 30,
	2020	2019	2020	2019
Revenues:				
Operating lease income	\$17,113	\$17,196	\$37,893	\$37,712
Interest income from sales-type leases	19,831	1,880	38,732	2,802
Other income	409	604	893	986
Total revenues	\$37,353	\$19,680	\$77,518	\$41,500
Costs and expenses:				
Interest expense	\$16,233	\$5,986	\$31,381	\$10,507
Real estate expense	536	645	1,335	1,457
Depreciation and amortization	2,355	2,343	4,702	4,686
General and administrative	6,369	4,474	11,622	7,456
Other expense	120	290	160	315
Total costs and expenses	\$25,613	\$13,738	\$49,200	\$24,421
Income from operations before other items	\$11,740	\$5,942	\$28,318	\$17,079
Earnings from equity method investments	822	17	1,640	
Net income	\$12,562	\$5,942	\$29,958	\$17,079
Net (income) attributable to non-controlling interests	[48]	(1,419)	(97)	(5,937)
Net income attributable to Safehold Inc.				
and allocable to common shareholders	\$12,514	\$4,523	\$29,861	\$11,142
Weighted avg. share count (basic)	51,084	25,640	49,656	22,001
Weighted avg. share count (diluted)	51,093	25,640	49,664	22,001
Earnings per share (basic & diluted)	\$0.24	\$0.18	\$0.60	\$0.51

Note: Figures in thousands except for share amounts.

Appendix Balance Sheets

	June 30, 2020	December 31, 2019
Assets:	₹0;	5126
Real estate:		
Real estate, at cost	\$707,381	\$687,902
Less: accumulated depreciation	(19,300)	(16,286)
Real estate, net	\$688,081	\$671,616
Real estate-related intangibles assets, net	240,845	242,837
Total real estate, net and real estate-related intangible assets, net	\$928,926	\$914,453
Net investment in sales-type leases	1,045,003	984,598
Ground Lease receivables, net	477,460	397,087
Equity investments in Ground Leases	128,736	127,524
Cash and cash equivalents	96,700	22,704
Restricted cash .	42,373	24,078
Deferred operating lease income receivable	75,841	58,303
Deferred expenses and other assets, net	34,324	37,814
Total assets	\$2,829,363	\$2,566,561
Liabilities:		
Accounts payable, accrued expenses, and other liabilities	\$73,825	\$43,008
Real estate-related Intangible liabilities, net	57,007	57,333
Debt obligations, net	1,460,114	1,372,922
Total liabilities	\$1,590,946	\$1,473,263
Equity:		
Safehold Inc. shareholders' equity:		
Common stock	\$511	\$478
Additional paid-in capital	1,287,385	1,132,603
Retained earnings (deficit)	11,454	[2,146]
Accumulated other comprehensive loss	(62,744)	(39,123)
Total shareholders' equity	\$1,236,606	\$1,091,812
Total shareholders equity	\$1,230,000	φ1,071,012
Non-controlling interests	\$1,811	\$1,486
Total equity	\$1,238,417	\$1,093,298
Total liabilities and equity	\$2,829,363	\$2,566,561

Note: \$ in thousands.

Appendix

Portfolio Reconciliation

	IP0 (6/22/17)	6/30/17	6/30/18	6/30/19	6/30/20
Net investment in Sales-Type Leases	-	-	=	\$160	\$1,045
Ground Lease receivables, net Pro-rata interest in Sales-Type Leases held as equity method investments	-	-	-	-	\$477 \$343
Real estate, net (Operating Leases)	\$265	\$406	\$477	\$663	\$688
Add: Accumulated depreciation	1	1	7	13	19
Add: Lease intangible assets, net	123	132	198	235	241
Add: Accumulated amortization	1	1	6	12	19
Add: Other assets		:-	-	25	24
Less: Lease intangible liabilities, net	(51)	(58)	(58)	(58)	(57)
Less: Non-controlling interest		120	(2)	(2)	(2)
Gross Book Value	\$339	\$481	\$629	\$1,050	\$2,798
Forward Commitments		-	34	83	72
Aggregate Gross Book Value Less: Accruals to net investment in leases and ground lease receivables	\$339	\$481	\$663	\$1,133	\$2,870 (24)
Aggregate Cost Basis	\$339	\$481	\$663	\$1,132	\$2,846

Note: \$ in millions. Figures in the reconciliation table may not foot due to rounding

Appendix Glossary

Aggregate Cost Basis	Represents Cost Basis plus forward commitments. For forward commitments, it represents the aggregate contractual purchase price to be paid undecommitments.
Aggregate Gross Book Value	Represents the Current Portfolio plus forward commitments. For forward commitments, it represents the aggregate contractual purchase price to be under the commitments.
Annualized Cash Rent	Calculated as the annualized base Cash Rent for ground leases plus Percentage Rent.
Cash Interest Rate	The current cash interest rate of debt.
Cash Rent	Represents ground lease income recognized excluding straight-line rent, amortization of lease intangibles, and non-cash income from sales-type lease.
Cost Basis	Represents the historical purchase price of an asset, including capitalized acquisition costs.
Combined Property Value [CPV]	The current combined value of the land, buildings and improvements relating to a commercial property, as if there was no ground lease on the land a property. CPV is generally based on independent appraisals; however, the Company will use actual sales prices/management estimates for recently acquired and originated ground leases for which appraisals are not yet available. In relation to forward commitments, CPV represents the total cost associated with the acquisition, development, and construction of the project.
Current Portfolio	Represents the portfolio of assets owned at the date indicated, measured using Gross Book Value. Does not include forward commitments.
Effective Yield	Computed similarly to effective yield on a bond, using the rate implicit in the lease based on the contractual future cash flows and a residual equal to cost of the land.
Effective Interest Rate	Represents the Interest Rate excluding the effect of debt premium, discount and deferred financing costs.
Gross Book Value (GBV)	Represents the historical purchase price of an asset plus accrued interest on sales type leases.
Ground Lease-to-Value (GLTV)	Calculated as the Aggregate GBV divided by CPV. Safehold uses this metric to assess risk and our seniority level in a real estate capital structure. Sin to the concept of the LTV metric used in the loan market.
Interest Rate	The all-in stated interest rate over the term of debt based on the contractual future payments owed.
Owned Residual Portfolio	Represents the portfolio of properties under which Safehold owns a ground lease and reflects Safehold's right to the property, and tenant improvement the end of the lease. The current value of the Owned Residual Portfolio is typically represented by the Combined Property Value or CPV of our portfolions.
Percentage Rent	Represents TTM percentage rent of ground lease assets.
Property NOI	Represents the net operating income of the building/Safehold's ground lease tenant prior to paying ground lease rent.
Rent Coverage	The ratio of Property NOI or estimated Property NOI to the Annualized Cash Rent due to Safehold. The Company uses estimates of the stabilized Prop NOI if it does not receive current tenant information and for properties under construction or transition, in each case based on leasing activity at the property and available market information, including leasing activity at comparable properties in the relevant market.
Safehold™/Safehold™ Ground Lease	A ground lease originated and structured by Safehold.
Total Annualized GAAP Rent	Current quarter revenue from operating and sales type leases recognized by GAAP, annualized.
Underwritten Effective Yield	The Effective Yield of a ground lease using our underwriting assumptions. This includes estimated land value annual growth of 2%.
Unrealized Capital Appreciation	Calculated as the difference between CPV and the portfolio's Aggregate Cost Basis. The Company believes Unrealized Capital Appreciation represent additional potential value to SAFE stockholders through the reversion rights embedded in standard ground leases.